





DATA SHEET



KEY FEATURES

Powerful 0.8° Beam Angle

3.5° Beam Expander

CMY Color Mix

Dual overlapping prisms

Ultra-wide 260mm / 10" Front Lens

IP65 rating protects from water and dirt

4000h Long Life 550W Lamp

Sky Motion System for powerful searchlight and skytrack-

er animations

The **PROTEUS EXCALIBUR** is the newest member in the industry leading Proteus range of IP65 automated fixtures from Elation Professional. Excalibur is the brightest IP65 fully featured beam fixture ever created with incredible light output from a surprisingly compact fixture body. Rivaling existing Xenon searchlights or skytrackers, the extremely narrow 0.8° Beam ensures the fixture cuts effortlessly through the sky and is visible at great distances. The intense beam of the **PROTEUS EXCALIBUR** projects from the ultra-wide 260mm front Lens as a massive column of light that stuns the audience.

A wide array of gobos and prism overlays allow animating the sky, and with its incredible light intensity all CMY colors remain strong and vibrant even when fully saturated. Beam control is provided through a precise internal focus lens, providing crisp projection without optical errors. Dual variable frosts allow to soften the beam when required. A remote-controlled Expander lens allows widening the beam to approximately 3.5 degrees. The fixture is ideally suited for theme parks, cruise ships, outdoor special events, large scale shows and concerts, and any situation where a massive beam or very powerful prism and flower effects are required. With its compact size and low power consumption the **PROTEUS EXCALIBUR** can be utilized in almost any application.

The **PROTEUS EXCALIBUR** includes the innovative Sky Motion system to operate the fixture as an impactful searchlight effect without the need for a dedicated lighting controller. Multiple fixtures can be interconnected, and with the simple assignment of IDs the fixture provides immediate access to a variety of movement patterns that are easily adjustable in size, speed, and color directly from the display. Comparable in output to large 2000 or 4000W Xenon fixtures the **PROTEUS EXCALIBUR** operates at a fraction of the power, supports a wide range of 100-240V, has a much smaller footprint, lower weight and is fully IP65 rated.

The Sky Motion system allows standalone operation for events and applications and is easy to set up and adjust directly from the display of the fixture even for "non-lighting" users and expands the usability of the fixture beyond traditional show lighting applications.









SPECIFICATIONS

SOURCE

Philips MSD Platinum 500L Flex 550W Lamp Variable Lamp Power

Automated Lamp Hibernation with Instant Recovery

Up to 4,000 Hour Lamp Life*

*Test lab conditions. May vary depending on several factors including but not limited to: Environmental Conditions, Power/Voltage, Usage Patterns (On-Off Cycling), Control, and Dimming.

PHOTOMETRIC DATA

0.8° Beam Angle 1.6° Field Angle 3.5° Beam Expander Lens 20,000 Total Lumen Output 7000K, CRI 77+ 335000 LUX @15m (31100 fc @ 49ft) 7500 LUX @100m (700 fc @ 330ft)

EFFECTS

Beam Expander Focus

Dual Rotating Prisms and Prism Macros Dual Frost Filter Hybrid Wash Effect High Speed Mechanical Shutter and Strobe

Pan Angle: 540°/630° Tilt Angle: 250°

COLOR

14 Dichroic Colors Including CTO and UV Full CMY Color Mixing

GOBOS

8 Interchangeable Rotating / Indexing Glass

17 Static-Stamped Metal Gobos

CONTROL / CONNECTIONS

Single DMX Mode (26ch.) Sky Motion Standalone mode for searchlight and skytracker animations 16-bit Pan, Tilt, and Dimming Control **Motorized Focus** DMX, RDM, Art-NET, and sACN Protocol Support 6 Button Touch Control Panel Full Color 180° Reversible LCD Menu Display Hibernation Mode (Power Save) IP65 5pin DMX In/Out IP65 RJ45 etherCON In/Out Locking IP65 Power In

SIZE / WEIGHT

Length: 19.4" (493mm) Width: 15.1" (383mm)

Vertical Height: 27.4" (697mm) Center Spacing: 23.3" (592.8mm)

Weight: 108lbs (49kg)

ELECTRICAL / THERMAL

AC 100-240V - 50/60Hz 800W Max Power Consumption -4°F to 113°F (-20°C to 45°C)

APPROVALS / RATINGS

CE | cETLus | IP65 | FCC | UKCA












PROTEUS EXCALIBUR





550W Long Life Discharge IP65 Beam with CMY

GOBOS | COLORS | ANIMATION WHEEL



ORDERING INFORMATION

SKU (US)	SKU (EU)	DESCRIPTION
PRE937	1237000252	Elation Proteus Excalibur
TRIGGER CLAMP	1741000032	Heavy Duty Wrap Around Hook Style Clamp
STR527	N/A	5 ft. (1.5m) IP65 5pin XLR Cable*
TOU027	N/A	10 ft. (3m) Tour Grade DMX Data Cable*

^{*} Additional cable lengths are available. Visit www.elationlighting.com for more details.



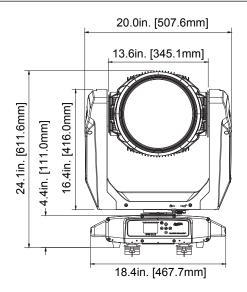


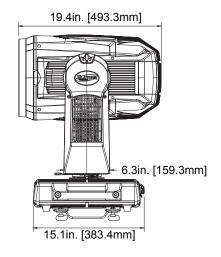


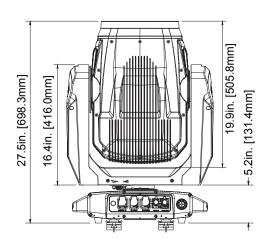


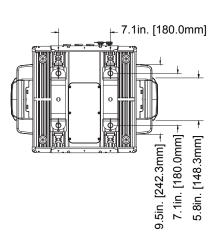


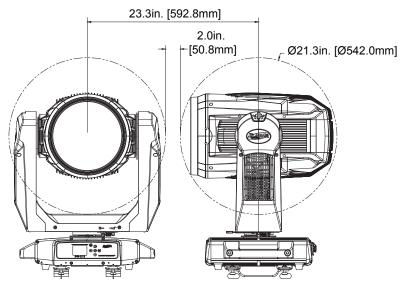
UNIT DIMENSIONS



















FOAM IN-LAY DIMENSIONS

